Malaysia Property

Riding on investment renaissance

Industry Focus 19 December 2024

- Sustained uptrend to continue in 2025 on healthy economic outlook and favourable supply-demand dynamics
- Budget 2025 tax relief for first-time homebuyers to provide additional fillip for sector growth momentum
- Strong positive spillover effects from Malaysia's investment upcycle

Going from strength to strength. Malaysia's property sector remains on a steady growth trajectory with 9M24 total property transactions rising by 6% y-o-y, on track to achieve its fourth consecutive year of growth since 2020. In fact, 3Q24 property volume (+3% y-o-y) marked the highest since 2012 with healthy growth observed across the sub-sectors, in tandem with the robust 3Q24 GDP growth of 5.3%. This is also corroborated by firm property loans demand as loans for residential property and non-residential property grew 7.3% and 7.0% respectively in Sep 2024, outperforming the pre-pandemic levels.

Supply overhang is no longer a concern. 3Q24 residential overhang came in at 21,968 units (-3% q-o-q, -13% y-o-y), the lowest since 2016. Improvements are also seen in the overhang for serviced apartment which dipped 5% q-o-q and 9% y-o-y in 3Q24. We believe that the solid labour market conditions with record labour force participation and low unemployment will continue to sustain the property sector recovery, paving the way for developers to have more launches to meet the strong demand.

Tax relief for first homebuyer after 14 years. Budget 2025 has introduced income tax relief of up to 7k/year for three consecutive years for first home purchases priced up to RM750k. We believe this could be a strong impetus to encourage homeownership among young Malaysians and first-time buyers considering that the incentive was last introduced in 2010 when Malaysia's economy was recovering from the 2009 global financial crisis

Benefitting from burgeoning investment activities.

Malaysia's progressive national policies for the digital economy and renewable energy have led to record high investments, as the country has emerged as a fast-rising hub for regional cloud infrastructure. This has spurred strong land price appreciation in Johor and Selangor, benefitting industrial landowners in strategic locations. This structural trend is likely to remain supportive of Malaysia's overall property sector in 2025.

Analyst

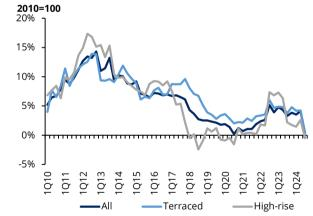
QUAH He Wei, CFA +603 2604 3966 hewei@alliancedbs.com

Completed but unsold residential units



Source: AllianceDBS, NAPIC

Malaysian House Price Index (MHPI) growth trend



Source: AllianceDBS, NAPIC



Malaysia Property

Sustainable uptrend

Malaysia's economy grew 5.3% y-o-y and 1.8% q-o-q on a seasonally adjusted (SA) basis in 3Q24 (2Q24: +5.9% y-o-y; 2.9% SA q-o-q), which was in in line with the advance estimate. This takes 9M24 GDP growth to 5.2% which is on track to achieve the government's revised growth projection of 4.8%-5.3% for 2024.

Thanks to the concerted efforts by the federal government to boost economic growth under the Madani Economy Framework, 3Q24 capital expenditure surged to a multi-year high growth of 15.3%, signifying the positive impact arising from record-high approved investments in 2021-2023 and various government-led strategic developments under national blueprints. This underlines the robust prospects of the investment upcycle in Malaysia which will continue to provide further tailwinds in the near-term.

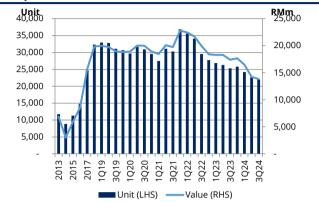
In 3Q24, Malaysia's property market recorded the highest quarterly transaction volume in 2024 which came in at 112,305 (+3% y-o-y, +19% q-o-q). Healthy growth momentum was observed across all the sub-sectors, especially commercial (+8% y-o-y) and industrial (+14% y-o-y). Therefore, Malaysia is likely to achieve its fourth consecutive year of growth since 2020, reflecting the strong fundamentals of Malaysia's economy.

Meanwhile, Malaysia's 3Q24 house price index grew at 0.4% y-o-y, following the strong growth of 4.1% in 2023 and 3.5% in 2022. We believe price growth is likely to remain on a healthy trend given the improvement in supply overhang, sustained growth trend in the overall economy and cost-push inflation for developers.

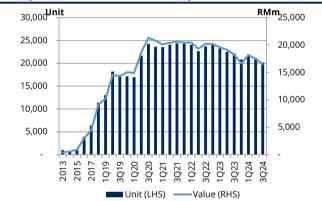
We believe that Malaysia's property sector is experiencing a sustainable uptrend given the healthy supply-demand dynamics as supply overhang is no longer a major concern for the sector. In fact, supply overhang has continued to show sequential improvement. It is noteworthy that residential overhang has reached the lowest since 2016. This illustrates the successful monetisation of unsold inventory that has been going on over the past few years as well as the pick-up in property buying demand since 2022.

For high-rise overhang, unsold completed units (inclusive of SOHO and serviced apartments) have been showing a declining trend as the robust domestic economy helps to absorb the unsold units. While high-rise units still account for 80% of the total overhang, we believe this should continue to improve given the favourable economic outlook.

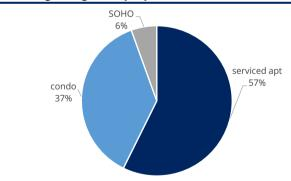
Completed but unsold residential units



Completed but unsold serviced apartments



Overhang of high-rise properties in 3Q24

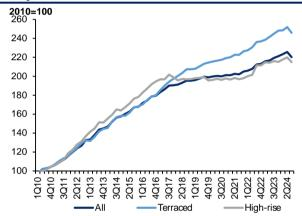


Source: AllianceDBS, NAPIC

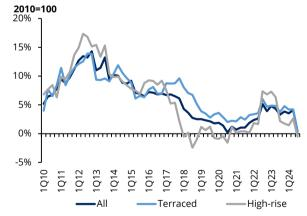
Total unsold housing units in Malaysia



Malaysian House Price Index (MHPI)



Malaysian House Price Index growth trend



Source: AllianceDBS, NAPIC

On an aggregate basis, total unsold units (completed and under construction) are slowly reducing in the system to the lowest since 2016 as Malaysia's economy remains on a healthy growth momentum. We believe the overall supply-demand dynamics will continue to improve on a gradual basis, in tandem with the growth trajectory of Malaysia's economy.

More importantly, Malaysia's employment market has been growing steadily, and has far exceeded the pre-pandemic employment level, thanks to the growing economy. It is even more encouraging that labour participation has hit a record high of 70.5% in Sep 2024 which could partly explain the steady and resilient domestic demand. This positive development is expected to continue given our favourable demography which will further underpin the resilience of Malaysia's domestic demand.

Developers with large exposure in industrial developments are likely to benefit the most from the government's strategic pivot to push for high value-added industrialisation under various national policy blueprints. This has also helped Malaysia to position itself as an attractive investment destination to tap on the massive opportunity arising from global supply chain diversification. For instance, Malaysia has become a hotspot for data centres, thanks to its proximity to Singapore, spillover effects of the US-China trade war as well as comparatively cheaper land, water and power.

The Johor state has been the largest beneficiary of this data centres boom, with several large industrial parks such as Nusajaya Tech Park, Sedenak Tech Park and YTL Green Data Centre Park capturing billions of investments from global leading players including the likes of Microsoft, Google, ByteDance and GDS Holdings. Malaysia's industrial land has experienced a strong wave of price appreciation over the past few years, thanks to this data centre boom. In addition, the burgeoning data centre ecosystem will in turn create more demand for residential properties as more high-value employment opportunities are created.

In addition, the emphasis by the government to push for the green economy agenda with its progressive policies such as the Net Energy Metering and Large-Scale Solar for renewable energy has also indirectly contributed to Malaysia's property sector. The rising adoption of solar energy in Malaysia, driven by its high irradiance levels, has significantly enhance the value of agricultural land that may otherwise remain idle. Therefore, it is no surprise that certain large plantation companies have also looked at venturing into the renewable energy sector.

Malaysia Property

Furthermore, Malaysia's property sector could be boosted by the major rail infrastructure projects that are in the pipeline. Several projects such as MRT3, Penang LRT, Johor LRT and KL-SG HSR are expected to see more progress in 2025 which bode well for transitoriented developments. Taking cue from the spillover effects of the on-going JB-SG RTS, we believe Malaysia's property sector will continue to do well in the near-to-medium term as those mega rail infrastructures are developed progressively.

For 2025, the government has introduced income tax relief of up to 7k/year for three consecutive years for first home purchase priced up to RM750k. We believe this could be a strong impetus to encourage homeownership among young Malaysians and first-time buyers considering that the incentive was last introduced in 2010 when Malaysia's economy was recovering from the 2009 global financial crisis. This could further boost the firm property loans demand as loans for residential property and non-residential property grew 7.3% and 7.0% respectively in Sep 2024.

Malaysia's property market is expected to improve further in 2025 given notable improvements in the supply overhang. While it is true that low affordability could be a concern for homebuyers, we believe that Malaysia's property market is heading towards a sustained recovery given strong economic growth momentum, peaking interest rates and healthy growth in labour force, notwithstanding the external uncertainties.

Strong residential loans growth



Source: AllianceDBS, BNM, CEIC

Malaysia Property

Commonly used abbreviations

Adex = advertising expenditure

bn = billion BV = book value CF = cash flow

CAGR = compounded annual growth rate

Capex = capital expenditure
CY = calendar year
Div yld = dividend yield
DCF = discounted cash flow
DDM = dividend discount model
DPS = dividend per share

EBIT = earnings before interest & tax

EBITDA = EBIT before depreciation and amortisation

EPS = earnings per share EV = enterprise value FCF = free cash flow FV = fair value FY = financial year m = million

M-o-m = month-on-month NAV = net assets value NM = not meaningful NTA = net tangible assets

NR = not rated p.a. = per annum PAT = profit after tax PBT = profit before tax P/B = price / book ratio P/E = price / earnings ratio PEG = P/E ratio to growth ratio q-o-q = quarter-on-quarter

RM = Ringgit

ROA = return on assets ROE = return on equity TP = target price trn = trillion

WACC = weighted average cost of capital

y-o-y = year-on-year YTD = year-to-date

Malaysia Property

DISCLAIMER

The information herein is published by AllianceDBS Research Sdn Bhd ("ADBSR"), a subsidiary of Alliance Bank Malaysia Berhad ("ABMB") and an associate of DBS Vickers Securities Holdings Pte Ltd ("DBSVH") (each and/or collectively, the "Company").

It is based on information obtained from sources believed to be reliable, but the Company does not make any representation or warranty, express or implied, as to its accuracy, completeness, timeliness or correctness for any particular purpose. Opinions expressed are subject to change without notice. This research is prepared for general circulation. Any recommendation contained herein does not have regard to the specific investment objectives, financial situation and the particular needs of any specific addressee.

The information herein is published for the information of addressees only and is not to be taken in substitution for the exercise of judgement by addressees, who should obtain separate legal or financial advice. The Company, or any of its related companies or any individuals connected with the group accepts no liability for any direct, special, indirect, consequential, incidental damages or any other loss or damages of any kind arising from any use of the information herein (including any error, omission or misstatement herein, negligent or otherwise) or further communication thereof, even if the Company or any other person has been advised of the possibility thereof.

The information herein is not to be construed as an offer or a solicitation of an offer to buy or sell any securities, futures, options or other financial instruments or to provide any investment advice or services. The Company and its associates, their directors, officers and/or employees may have positions or other interests in, and may effect transactions in securities mentioned herein and may also perform or seek to perform broking, investment banking and other banking or financial services for these companies. The information herein is not directed to, or intended for distribution to or use by, any person or entity that is a citizen or resident of or located in any locality, state, country, or other jurisdiction (including but not limited to citizens or residents of the United States of America) where such distribution, publication, availability or use would be contrary to law or regulation. The information is not an offer to sell or the solicitation of an offer to buy any security in any jurisdiction (including but not limited to the United States of America) where such an offer or solicitation would be contrary to law or regulation.

Published and Printed by

Malaysia Property

AllianceDBS Research Sdn Bhd (128540 U)

19th Floor, Menara Multi-Purpose, Capital Square, 8 Jalan Munshi Abdullah, 50100 Kuala Lumpur, Malaysia. Tel.: +603 2604 3915 email: general@alliancedbs.com